

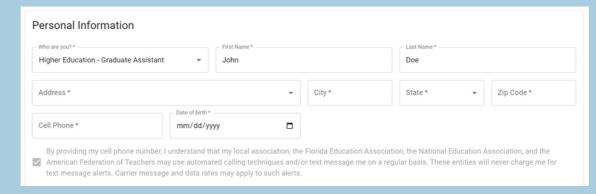
Your Guide to Joining Your Union



Click here to pull up the new membership form: **feacms.floridaea.org/portal/fasttrack/79/form**

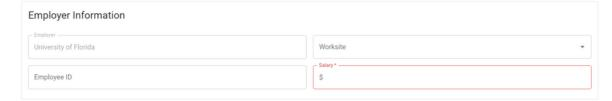


Complete the personal information section.





Complete the employer information section. Only your salary information is required.





Complete the additional information section with the name of the union leader who spoke to you about joining, if applicable.

Additional Information	
Name of Recruiter	



Enter the account information you want to use to access your member portal in the future.

Account Information	
Email Address *	
Password *	

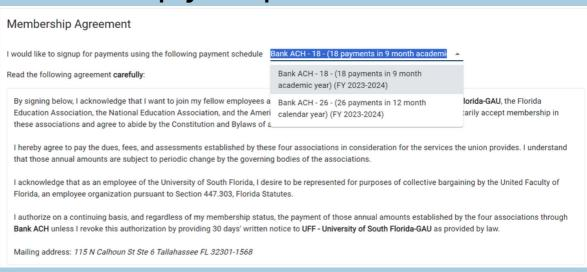


Complete the Membership Agreement by choosing one of the following payment options in the dropdown:

BANK ACH - 18: 18 payments made over a 9 month period

BANK ACH - 26: 26 payments made over a 12 month period

*Please note the annual total in dues paid is equal between both payment plans.






Complete the Payment Authorization by checking the box highlighted below. By clicking this box, you are authorizing your union to collect the dues amount stated (as determined by your salary) on the dates listed.

Your dues amount (1% of each paycheck) that will be drafted on the listed dates

G Select Language Payment Authorization Your membership dues will be drafted using Bank ACH in the amount of \$13.89 🕥 or around the following dates: 10/20/2023, 11/03/2023, 11/17/2023, 12/01/2023, 12/15/2023, 12/29/2023, 01/12/2024, 01/26/2024, 02/09/2024, 02/23/2024, 03/08/2024, 03/08/2024, 04/05/2024, 04/19/2024 I authorize the UFF - University of Florida-GAU or the Florida Education Association to charge my checking/savings account for annual dues, fees and assessments and for any authorized PAC contribution. I further authorize those payments to be made through the initial membership year ending 7/31/2024, and recurring annually thereafter, pursuant to a Dues Payment Summary that will be provided when I register my bank account information. I understand that the final installment amount for the membership year may include a residual amount representing the sum that cannot be evenly distributed among the installments I understand that if any of the governing bodies of the associations changes the dues, fees, and/or assessments, the UFF - University of Florida-GAU or the Florida Education Association will notify me in writing not less than 14 days before processing any changes to the amount described in the Dues Payment Summary. Following that notice, I authorize the UFF - University of Florida-GAU or the Florida Education Association to adjust the amount to be debited by adjusting my payments equally over the payment schedule I understand that this authorization continues year-to-year and shall remain in effect until the earlier of my 30 days written notice of termination to the UFF - University of Florida-GAU as provided by law or the termination of my eligibility to maintain membership in the Association I understand that the rejection of any debit shall not constitute the termination of my membership. I further understand that the UFF - University of Florida-GAU or the Florida Education Association will notify me in writing if a transaction is rejected and I will have 7 calendar days to provide updated account information or an accepted alternative method ☐ I have read and agree to the terms presented in the Membership Agreement and Payment Authorization sections above

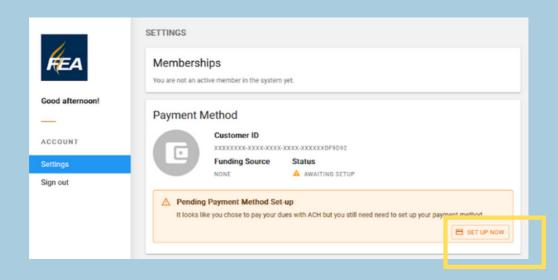


Sign in the signature box with your mouse or touchscreen and click submit!





Now you need to set up your bank account withdrawals. Click "Set Up Now" in your member portal.





Click "Get Started."
FEA has partnered with Plaid, the company that powers Venmo and Paypal transactions, to safely and securely process your dues collection.



FEA Member Portal uses Plaid to connect your eDues

SS Connect effortlessly

Plaid lets you securely connect your financial accounts in seconds

Your data belongs to you


Plaid doesn't sell personal info, and will only use it with your permission

By selecting "Get started" you agree to the Plaid End User Privacy Policy

Get started

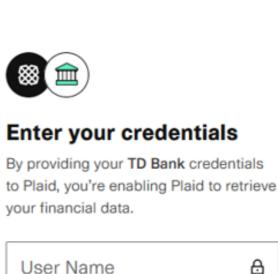


Find your financial institution by typing in the name in the search bar.





Log in to your bank account with the username and password you use to access mobile banking for your financial institution.



Password

Submit



↩